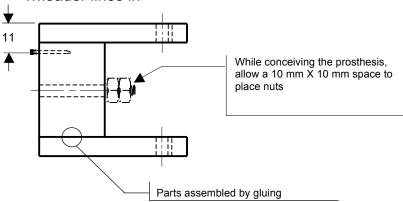
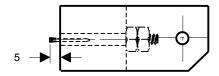
## **QUESTIONNAIRE: THE FORK**

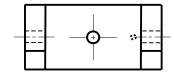
Answer questions 1 to 13 with reference to drawing #2

1) What differences are there between the sub-assembly drawing and the detailed drawing of the fork?

- 2) In the drawing below, colour the lines as follows:
  - ...hidden features lines in orange
  - ...extension lines in red
  - ...dimension lines in blue
  - ...axis lines in green
  - ...leader lines in







- 3) In the above drawing, what type of drawing is used to represent the fork?
- 4) The placement of these different views tells us something about their name. With reference to drawing #2, give the names of each of these views.

a,	)
b)	

5) Why a	are only two views used to show the fork arm?		
6) How r	nany holes are there in the fork?		
7) What	is the purpose of the nail?		
8) What	information allows us to locate the nail that se	rves as a butt?	
9) How a	are parts 7 and 8 affixed?		
10) What	thickness of pine slat is used to make the fork	c arm?	
11) Whic	h dimensions allow us to find the placement of	f the hole of 4.5 $\varnothing$ ?	
	olete the table below, indicating the location nu tity of parts that corresponds to the parts of th		
Loc.	Fork	No.	